

Compact 215W LED High Bay Fixture; 120 –277V Input, 0 –10V Dimming

DESCRIPTION

2' LED High Bay Fixture | 120-277V Input | Frosted Lens | 0-10V Dimming | Premium Series

APPLICATION

Used for commercial and industrial high bay lighting applications

PRODUCT FEATURES

- Architectural grade compact design
- Includes screw-in receptacle for easy sensor and control installation
- Compatible with emergency LED drivers; mounting kit required (sold separately) Ambient operating temperature: -40°C/-4°F to
- Powered by 0-10V dim-to-off driver with 12VDC, 200mA AUX output
- Frosted lens eliminates glare

PREMIUM

- Smooth diffused lens for an even appearance
- Compatible with 480 277V step down transformers

10 YEAR LIMITED WARRANTY

- Built in port to accept Quick install sensor, NO wiring required

- V-hook and chain mounting accessories included
- UL Certified for Dry and Damp Locations
- Ambient operating temperature: -40°C/-4°F to 50°C/122°F
- THD: < 20%
- PF: >0.95
- LED chip lifetime: L70 >50,000 hrs @ 25C°/77F° ambient fixture temp.

POWER AND COLOR TEMPERATURE SELECTABILITY

- CCT Selectable Technology: Adjustable CCT (4000K/5000K)
- Wattage Selectable Technology: Adjustable Wattage (215W/175W/135W)



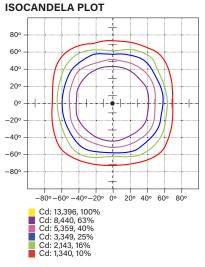
PRODUCT SPECIFICATIONS

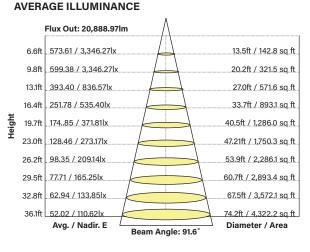
| Catalog Number | Input Voltage | Wattage | ССТ | Lumen Output | Efficacy | CRI | Power Factor | Lifetime |
|--------------------------|---------------|---------|-------|--------------|-------------|------|--------------|------------|
| | | 045147 | 4000K | 22.022 | 142 lm/W | > 80 | > 0.90 | 50,000 hrs |
| | | 215W | 5000K | 30,600 | | | | |
| HB-LED-2B-215PS-8CSD-P | 120-277V | 175W | 4000K | 26,000 | 149 lm/W | | | |
| 11D-LLD-2D-213F 3-663D-F | 120-2779 | 17500 | 5000K | 20,000 | 145 1117 VV | | | 50,000 115 |
| | | 135W | 4000K | 20.000 | 155 lm/W | | | |
| | | 15574 | 5000K | 20,900 | | | | |

* Preset to highest lumen output (215W / 5000K)

* Color Uniformity: CCT (Correlated Color Temperature) range as per guidelines outlined in ANSI C78.377-2017.

PHOTOMETRIC SPECIFICATIONS

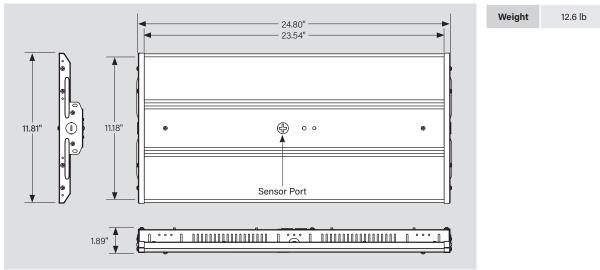




ZONAL LUMEN SUMMARY

| Zone | Lumens | % Luminaire |
|-------|--------|-------------|
| 0-60 | 27,071 | 88% |
| 60-90 | 3,353 | 11% |
| 0-90 | 30,424 | 100% |

PHYSICAL SPECIFICATIONS



ACCESSORIES

SENSORS AND CONTROLLERS

Factory-Installable OR Field-Installable (field-installable purchased separately)

| \checkmark | SUFFIX* | CATALOG NUMBER | DESCRIPTION | UPC | EASY CODE |
|--------------|---------|----------------------|--|--------------|-----------|
| | /FC3 | KTSL-FC3-12V-PKO-PIR | Smart Loop Bluetooth mesh screw-in PIR occupancy sensor with built-in fixture controller. No wiring required. | 843654138862 | OCW-60 |
| | /FC4 | KTSL-FC4-12V-PKO | Smart Loop Bluetooth mesh screw-in low voltage fixture controller, 12V, 0-10V | 843654149066 | RUN-10 |
| | /PIR2 | KTS-PIR2-UV-KO | PIR sensor for high bay fixtures; Preset for 5 min hold time, 10 min standby time at 10% dim, daylight disabled | 843654123288 | IOF-04 |
| | /PIR-A | KTS-PIR3-12V-PKO /A | Smart Port PIR sensor for high bay fixtures; Preset for 1 min hold time, 3 min standby time at 30% dim, daylight disabled | 843654133638 | RXQ-30 |
| | /PIR-B | KTS-PIR3-12V-PKO /B | Smart Port PIR sensor for high bay fixtures; Preset for 5 min hold time, 10 min standby time at 10% dim, daylight disabled | 843654133645 | LEF-34 |
| | /MW3-A | KTS-MW3-12V PKO /A | Smart Port Microwave Occupancy sensor for high bay fixtures; Preset for 1 min hold time, 3 min standby time at 30% dim, daylight disabled | 843654133317 | XYR-25 |
| | /MW3-B | KTS-MW3-12V PKO /B | Smart Port Microwave Occupancy sensor for high bay fixtures; Preset for 5 min hold time, 10 min standby time at 10% dim, daylight disabled | 843654133324 | SPF-37 |



Field-Installable / Field-Use ONLY (purchased separately)

| CATALOG NUMBER | DESCRIPTION | UPC | EASY CODE |
|-----------------------|---|--------------|-----------|
| KTS-MW3-REMOTECONTROL | Remote control for KTS-MW3-12V-PKO /A or /B and KTS-PIR3-12V-PKO /A or /B sensors. Used to set and adjust all sensor settings, including high-end trim brightness, sensitivity, hold time, daylight threshold, stand-by time, and stand-by dimming level. | 843654132020 | XSR-61 |



(Accessories continued on next page)

ACCESSORIES (continued)

CORD SETS

Factory-Installable OR Field-Installable (field-installable purchased separately)

| SUFFIX* | CATALOG NUMBER | DESCRIPTION | UPC | EASY CODE |
|----------|---------------------|--|--------------|-----------|
| /515P6 | KT-CS-515P-6-18/3 | Cord set for high bay; 125V NEMA 5-15P; straight blade plug; 6' SJTOW cable; 18/3 wire | 843654140124 | UKH-26 |
| /L715P10 | KT-CS-L715P-10-16/3 | Cord set for high bays; 277V NEMA L7-15P; twist lock plug; 10' SJTOW cable; 16/3 wire | 843654140131 | SFV-88 |
| /L615P10 | KT-CS-L615P-10-16/3 | Cord set for high bays; 250V NEMA L6-15P; twist lock plug; 10' SJTOW cable; 16/3 wire | 843654140148 | ZQS-05 |
| /L515P10 | KT-CS-L515P-10-16/3 | Cord set for high bays; 125V NEMA L5-15P; twist lock plug; 10' SJTOW cable; 16/3 wire | 843654140155 | GVH-22 |
| /L715P6 | KT-CS-L715P-6-16/3 | Cord set for high bays; 277V NEMA L7-15P; twist lock plug; 6' SJTOW cable; 16/3 wire | 843654140162 | DVU-44 |
| /L615P6 | KT-CS-L615P-6-16/3 | Cord set for high bays; 250V NEMA L6-15P; twist lock plug; 6' SJTOW cable; 16/3 wire | 843654140179 | LCW-66 |
| /L515P6 | KT-CS-L515P-6-16/3 | Cord set for high bays; 125V NEMA L5-15P; twist lock plug; 6' SJTOW cable; 16/3 wire | 843654140186 | POC-82 |
| /MC63 | KT-MC-NP-6-18/3 | MC cable whip for high bays; no plug; inners 1/2" strip on both ends; 6' metal-clad cable; 18/3 wire | 843654134505 | EYP-82 |
| /MC65 | KT-MC-NP-6-18/5 | MC cable whip for high bays; no plug; inners 1/2" strip on both ends; 6' metal-clad cable; 18/5 wire (dimming wires included) | 843654134512 | CBU-56 |
| /NP10 | KT-CS-NP-10-16/3 | Cord for high bays; no plug; inners 1/2" strip on both ends; 10' SJTOW cable; 16/3 wire | 843654140193 | YOH-90 |
| /NP6 | KT-CS-NP-6-16/3 | Cord for high bays; no plug; inners 1/2" strip on both ends; 6' SJTOW cable; 16/3 wire | 843654140216 | HUB-73 |
| /NP15 | KT-CS-NP-15-16/3 | Cord for high bays; no plug; inners 1/2" strip on both ends; 15' SJTOW cable; 16/3 wire | 843654140209 | EYD-18 |
| /NP6D | KT-CS-NP-6-18/5 | Cord for fixtures; no plug; inners 1/2" strip on both ends; 6' long black SJTOW cable; 300V; 18/5 wire | 843654153346 | ANT-58 |
| /NP6D | KT-CS-NP-6-18/6 | Cord for fixtures; no plug; inners 1/2" strip on both ends; 6' long black SJTOW cable; 300V; 18/6 wire. For use with Emergency | 843654153353 | ZRX-06 |
| /NP10D | KT-CS-NP-10-18/5 | Cord for fixtures; no plug; inners 1/2" strip on both ends; 10" long black SJTOW cord; 300V; 18/5 wire | 843654153360 | DSZ-45 |
| /NP10D | KT-CS-NP-10-18/6 | Cord for fixtures; no plug; inners 1/2" strip on both ends; 10" long black SJTOW cord; 300V; 18/6 wire. For use with Emergency | 843654153377 | FFI-18 |
| /NP15D | KT-CS-NP-15-18/5 | Cord for fixtures; no plug; inners 1/2" strip on both ends; 15" long black SJTOW cord; 300V; 18/5 wire | 843654153384 | JEB-96 |
| /NP15D | KT-CS-NP-15-18/6 | Cord for fixtures; no plug; inners 1/2" strip on both ends; 15" long black SJTOW cord; 300V; 18/6 wire. For use with Emergency | 843654153391 | RQV-39 |
| /NP20D | KT-CS-NP-20-18/5 | Cord for fixtures; no plug; inners 1/2" strip on both ends; 20" long black SJTOW cord; 300V; 18/5 wire | 843654154442 | USN-91 |
| /NP20D | KT-CS-NP-20-18/6 | Cord for fixtures; no plug; inners 1/2" strip on both ends; 20" long black SJTOW cord; 300V; 18/6 wire. For use with Emergency | 843654154459 | JCN-20 |
| /NP22D | KT-CS-NP-22-18/5 | Cord for fixtures; no plug; inners 1/2" strip on both ends; 20" long black SJTOW cord; 300V; 18/5 wire | 843654153407 | DUH-47 |
| /NP22D | KT-CS-NP-22-18/6 | Cord for fixtures; no plug; inners 1/2" strip on both ends; 20" long black SJTOW cord; 300V; 18/6 wire. For use with Emergency | 843654153414 | ITP-55 |
| | | | | |



* For factory installation of accessory, add suffix to fixture part number (see ordering examples and instructions on last page of spec sheet). Note: For cord sets not listed here, please contact your Keystone sales rep.

ACCESSORIES (continued)

EMERGENCY BACKUP

Factory-Installable OR Field-Installable (field-installable purchased separately)

| | | | | • | 1 37 | | | |
|--------------|----------------------------|----------------------------------|-------------|--|--|----------------|--------------|-----------|
| \checkmark | SUFFIX* | CATALOG NU | MBER | | DESCRIPTION | | UPC | EASY CODE |
| | /EM5 [†] | KT-EMRG-LED-5C-5 | 00-EN /DF | 5W, 500 lumen Smart Saf | e emergency backup with dual flex cables | | 843654132433 | RAR-74 |
| | /EM12 [†] | KT-EMRG-LED-12C-12 | 200-EN /DF | 12W, 1200 lumen Smart S | afe emergency backup with dual flex cable | es | 890949019900 | YCV-23 |
| | /EM20 [†] | KT-EMRG-LED-20SD-2 | 2000-EN /DF | 20W, 2000 lumen Smart Sa | fe emergency backup with dual flex cables; S | elf-diagnostic | 843654103143 | BZU-19 |
| 5 K | W, 500 lumer T-EMRG-LED | Battery Backup -5C-500-EN /DF | - Person | umen Battery Backup LED-12C-1200-EN /DF | 20W, 2000 lumen Battery Backup KT-EMRG-LED-20SD-2000-EN /DF | > | | |

* For factory installation of accessory, add suffix to fixture part number (see ordering examples and instructions on last page of spec sheet). † Factory installation of emergency backup units will automatically include any relevant mounting bracket.

Field-Installable / Field-Use ONLY (purchased separately)

| CATALOG NUMBER | DESCRIPTION | UPC | EASY CODE |
|--|---|--------------|-----------|
| KT-HBLED-EM-BR-1B-KIT | Emergency LED backup mounting bracket kit for LED high bay fixtures | 843654133737 | LAJ-08 |
| Emergency Backup Mounting Bra KT-HBLED-EM-BR-1B-KIT | cket | | |

MOUNTS AND BRACKETS

Factory-Installable OR Field-Installable (field-installable purchased separately)

| | - | | 1 1 27 | | |
|--------------|------------------------|--------------------|---|--------------|-----------|
| \checkmark | SUFFIX* | CATALOG NUMBER | DESCRIPTION | UPC | EASY CODE |
| | /WG | KT-HBLED-WG-1B-KIT | Wire guard kit for 2FB Linear LED high bay fixtures | 843654134765 | GSX-74 |
| Ň | Wire Gua KT-HBLED-W | | | | |

* For factory installation of accessory, add suffix to fixture part number (see ordering examples and instructions on last page of spec sheet).

ACCESSORIES (continued)

Field-Installable / Field-Use ONLY (purchased separately)

| CATALOG NUMBER | DESCRIPTION | UPC | EASY CODE |
|-----------------------|--|--------------|-----------|
| KT-HBLED-PM-1B-KIT | Pendant mount kit for LED high bay fixtures | 843654133706 | XAA-31 |
| KT-HBLED-SM-1B-KIT | Surface mount kit for LED high bay fixtures | 843654133690 | LGJ-33 |
| KT-HBLED-CABLE-1B-KIT | Aircraft cable hanging kit for LED high bay fixtures | 843654133720 | WMG-60 |
| | | | |



STEP-DOWN TRANSFORMERS

Factory-Installable OR Field-Installable (field-installable purchased separately)

| \checkmark | SUFFIX* | CATALOG NUMBER | DESCRIPTION | | UPC | EASY CODE |
|--------------|---------|--------------------------------------|--|-----------------------|--------------|-----------|
| | /480†‡ | KTAT-250-480-277 /SF | Fully enclosed, single flex step-down transformer for (250VA or lower) | LED high bay fixtures | 843654102931 | XIM-17 |
| 1 | Step- | Down Transformer -250-480-277 /SF | | | | |

* For factory installation of accessory, add suffix to fixture part number (see ordering examples and instructions on last page of spec sheet).
† Factory installation of step-down transformer units will automatically include any relevant mounting bracket.
* Step-down transformers cannot be ordered in conjunction with standard SJTOW cord set options (contact Keystone sales rep for available custom options if needed).

ORDERING INFORMATION

| Catalog Number | Pack Quantity | UPC | Easy Code |
|------------------------|---------------|--------------|-----------|
| HB-LED-2B-215PS-8CSD-P | 1 | 843654134390 | JIF-88 |

FIXTURE CATALOG NUMBER BREAKDOWN B-LED-2B-215PS-8CSD-P 2 3 4 5 6 7 8 9 10 1 High Bay Fixture 6 Wattage Selectable 2 LED 7 80 CRI 3 Nominal Length 8 **CCT Selectable** Shape **CCT Designation** 4 9 5 Wattage 10 Premium Series **ORDERING EXAMPLES** FIXTURE WITH MULTIPLE FACTORY-INSTALLED ACCESSORIES* HB-LED-2B-215PS-8CSD-P/PIR2/L715P6/EM5/WG-4 FIXTURE WITH MULTIPLE FACTORY-INSTALLED ACCESSORIES* HB-LED-2B-215PS-8CSD-P/PIR2/EM5/WG-4/480 FIXTURE WITH TWO FACTORY-INSTALLED ACCESSORIES* /L715P6 HB-LED-2B-215PS-8CSD-P/PIR2/480

FIXTURE WITH SINGLE FACTORY-INSTALLED ACCESSORY HB-LED-2B-215PS-8CSD-P/PIR2

FIXTURE WITH NO FACTORY-INSTALLED ACCESSORIES HB-LED-2B-215PS-8CSD-P

* When ordering more then one factory-installed accessory, use multiple suffixes as shown in the ordering examples above. Note: All accessories can also be ordered separately for field installation using just their regular Catalog Number, UPC, or Easy Code. **KEYSTONE FIXTURE**

CATALOG NUMBER

HB-LED-2B-215PS-8CSD-P

| SENSORS AND CONTROLLERS | | | | |
|-------------------------|--------|----------------|--|--|
| \checkmark | SUFFIX | CATALOG NUMBER | | |

| 1 | SUFFIX | CATALOG NUMBER |
|--------------|---------|----------------|
| СС | ORD SET | S |
| \checkmark | /PIR2 | KTS-PIR2-UV-KO |

CATALOG NUMBER KT-CS-L715P-6-16/3

| EMERGENCY BACKUP | | | | | | |
|------------------|--------|---------------------------|--|--|--|--|
| \checkmark | SUFFIX | CATALOG NUMBER | | | | |
| \checkmark | /EM5 | KT-EMRG-LED-5C-500-EN /DF | | | | |

| MOUNTS AND BRACKETS | | | | |
|---------------------|--------|-----------------------|--|--|
| \checkmark | SUFFIX | CATALOG NUMBER | | |
| \checkmark | /WG-4 | KT-HBLED-WG-4-KIT /G2 | | |

| STEP-DOWN TRANSFORMERS | | | | |
|------------------------|--------|----------------------|--|--|
| \checkmark | SUFFIX | CATALOG NUMBER | | |
| \checkmark | /480 | KTAT-250-480-277 /SF | | |

Note: Step-down transformers cannot be ordered in conjunction with standard SJTOW cord set options (contact Keystone sales rep for available custom options if needed).