



DESCRIPTION

Bluetooth mesh wireless fixture controller for SmartLoop system, with remote mountable daylight and PIR motion sensor.

APPLICATION

Ideal for small- to medium-size systems, such as schools, offices, auditoriums, and warehouses. Install on fixtures where nearby sensing is required.













PRODUCT FEATURES

- Use of a relay, 0–10V dimming, and a 1/2" knock-out enable compatibility with many standard industry fixtures
- Commissioned via SmartLoop mobile app for iPhone and Android
- Class 2 daylight and PIR motion sensor is remote mountable via 1" trade size knockout
- Controlled via SmartLoop mobile app, keypad, and sensors
- Features of Smart loop Mobile app- High End Trim, Vacancy, Occupancy, Daylight Harvesting, Scheduling, and Grouping
- Fixture controller and sensor connect via a convenient RJ-12 cable

- Utilizes Bluetooth mesh technology for reliable and secure wireless communication
- Intelligent relay control software reduces wear to extend relay life
- Power outage recovery defaults to automatic on state
- Indicator LED communicates device status
- UL2043 certified for plenum installations
- · Lens cover accessory with breakaway tabs included for specialized reception pattern needs

ELECTRICAL SPECIFICATIONS

Input Power	120 –277VAC, 50-60Hz
Standby Power	<1W
Max Load Current	3.0A
RF Transmit Power	8dBm
Sensor Wires	Class 2
Turn-on Delay Time	< 0.5s
Relay Turn-off Time	2s
Max 0 -10V Sinking Current	10mA
Wireless Frequency	2.4GHz
Wireless Range (Open Air)	100ft
Wireless Protocol	Bluetooth 4.2
Sensor Detection Height	40' max
Sensor Detection Angle	120°
Daylight Harvesting Range	100-1000 lux





ENVIRONMENTAL SPECIFICATIONS

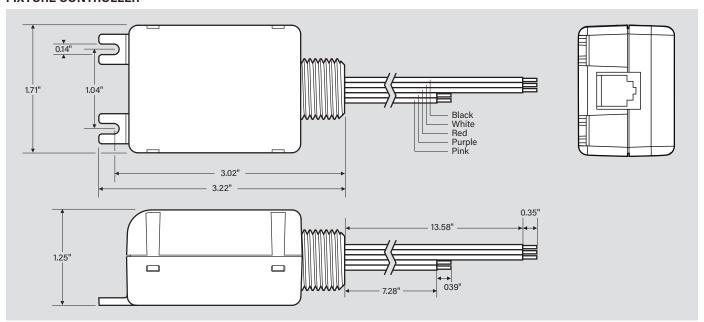
Operating Temperature	-40°C/-40°F to 45°C/113°F
Storage Temperature	-40°C/-40°F to 85°C/185°F
Humidity	5-90%
Lifetime Rating	50,000 hrs
Moisture and Dust Rating	IP20

SAFETY AND EMC COMPLIANCE

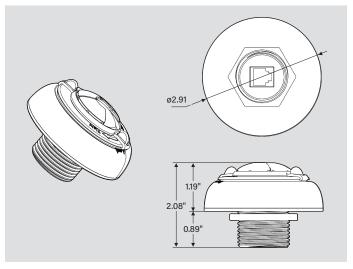
UL/cUL	UL8750, UL2043
FCC	Part 15.247

PHYSICAL SPECIFICATIONS

FIXTURE CONTROLLER



SENSOR



SENSOR DIMENSIONS

Mounting 1" knockout Diameter ø 2.91" Height 2.11" Weight 2.1 oz. Case Material Plastic

FIXTURE CONTROLLER

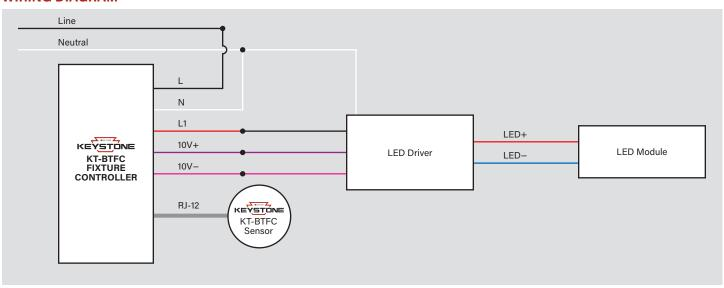
DIMENSIONS

Mounting	1/2" knockout or screw tabs
Length	3.22"
Width	1.71"
Height	1.25"
Tabs	1.04"
Weight	3.0 oz.
Case Material	Plastic





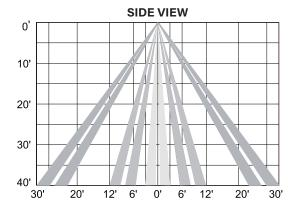
WIRING DIAGRAM

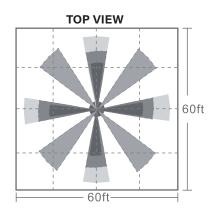


WIRE/CABLE SPECIFICATIONS

Name	Function	Color	Gauge	Туре	Length	Strip Length
L	Input Hot	Black	18AWG	Solid	13.58"	0.35"
N	Neutral	White			13.58"	0.35"
L1	Switched Hot Out	Red			13.58"	0.35"
10V+	Dimming Level	Purple	22AWG	Stranded	7.28"	0.39"
10V-	Low Voltage Common	Pink	ZZAWG		7.28"	0.39"
RJ-12	Sensor Conrol	Gray	6x 28AWG	Stranded	60"	N/A

LENS COVERAGE









FACTORY RESET

If a controller is assigned to another region, it will not appear when searching for new fixtures. Perform the following power cycle sequence to factory reset the controller:

- 1. Power on for 1 second, then off for 10 seconds.
- 2. Power on for 1 second, then off for 10 seconds.
- 3. Power on for 1 second, then off for 10 seconds.
- 4. Power on for 10 seconds, then off for 10 seconds.
- 5. Power on for 10 seconds, then off for 10 seconds.
- 6. Turn the fixture back on. The device should now be decommissioned and ready to add to a region.

ORDERING INFORMATION

ORDER CODE	PACK QTY.	EASY CODE	UPC
KTSL-FC1-UV-KO-PIR	80	MGZ-59	843654129259

CATALOG NUMBER BREAKDOWN

KTSL-FC1-UV-KO-PIR

- 1 Keystone Technologies SmartLoop
- **2** Fixture Contoller
- 3 Design Style 1
- 4 Universal Voltage
- 5 KnockOut Installation Style
- 6 PIR Sensor Type