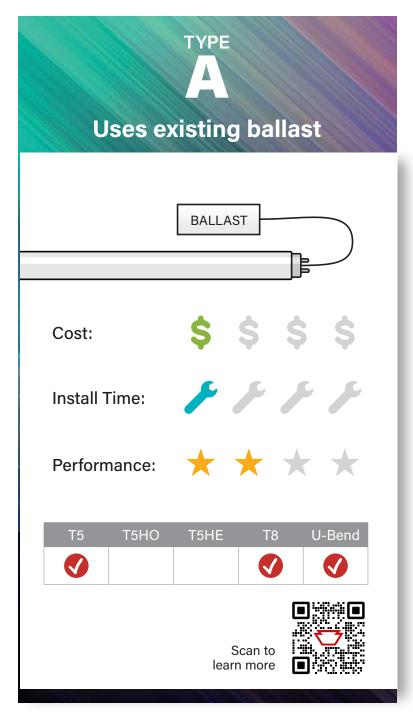

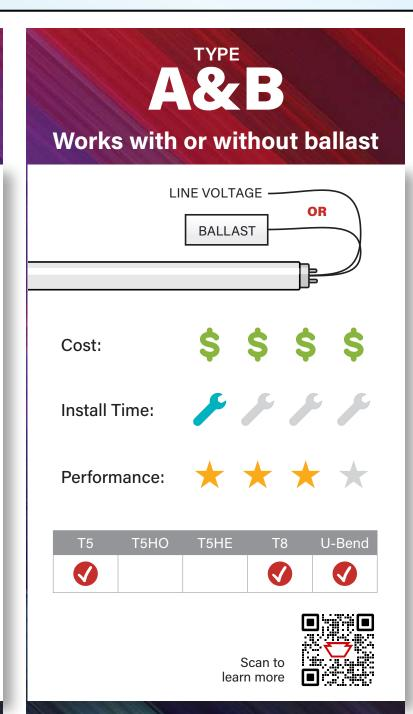


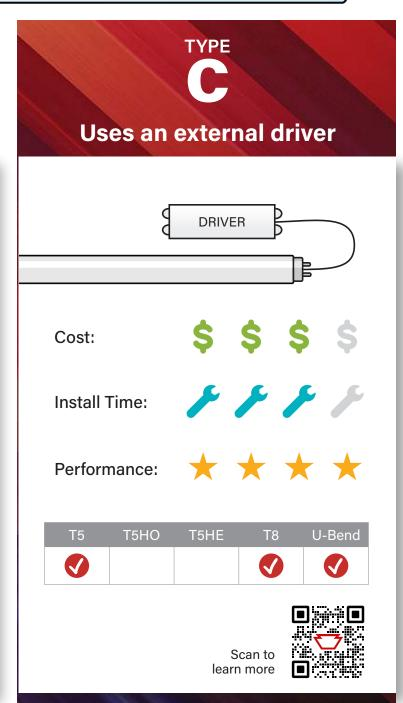
What Tube is Right for the Job?

LED tubes can seem confusing.
Here's a simple guide to their many variations.



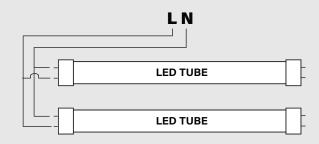







Single-Ended vs. Double-Ended

Single-ended tubes have pins energized on just one end. Double-ended tubes are compatible with most existing fluorescent configurations if you're unsure of your tube's requirements.





Type B - Tube Ready Fixtures

A fixture with pre-wired sockets for Type B LED tubes, in styles including strip, wrap, prismatic troffer, and high bay.

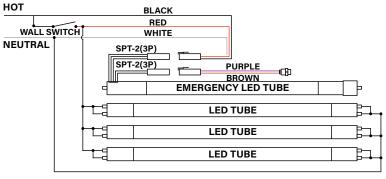




Fully UL 924 Compliant Emergency Tube

Our DirectDrive UL Type B Emergency Tube features an innovative design that seamlessly incorporates a rechargeable battery into a tube format, ensuring a permanent installation that cannot be easily tampered with or removed accidentally—meeting all UL 924 standards.





*Note: Wiring can be configured differently, so long as power is cut to the sockets and the emergency tube wiring is connected to line voltage.



