

# **Sign Solutions**



**AUGUST 2024** 

LAMPS | FIXTURES | POWER SUPPLIES | CONTROLS



# About Keystone

TECHNOLOGIES

### LIGHT MADE EASY

We are dedicated to the mission that lighting should be simple, hassle-free, and enjoyable: Light Made Easy®.

Lighting has been our business since 1945, when we started as a small, family-owned maker of ballasts. We grew over the decades, becoming a supplier to distributors, ESCOs, and more recently, signage providers.

Today, Keystone is run by the third generation of our founding family. We offer a full catalog of lighting products from more than 17 fulfillment centers across the United States, including a comprehensive line of LED lamps and tubes; indoor and outdoor LED fixtures and retrofit kits; a range of power supplies, including ballasts, drivers, and emergency back-up solutions; and screw-in, wired, and wireless controls. We are singularly focused on being your one-stop shop for high-quality lighting products.

With over 100 million Keystone products in use today, thousands of installers, distributors, and electrical engineers have come to depend on Keystone for lighting products that are manufactured to last. 100% of every production run is factory tested, so you know that when a Keystone product is installed, it's made to perform.

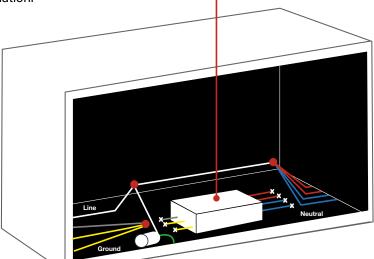
### **Internal Illuminated Cabinets**

LED Sign Tubes

**Cabinets Smaller than 36" Deep** 

Our Sign Hero solution offers the ideal upgrade for smaller signs that use T12HO tube lamps. Whether you're building a new sign or retrofitting legacy lamps, our DirectDrive technology eliminates the need for an external driver or ballast while still using the existing sockets.

Sign Hero is also the fastest way to retrofit signs that use T12HO fluorescent lamps.
Upgrade to LED, bypass the ballast, and substantially improve your energy savings with a simple installation.



# SignHero

#### BYPASS THE BALLAST

Run directly off line voltage. No external driver required.

### ROTATABLE END CAPS

#### **COLOR SELECT**

Choose from 4000K / 5000K / 6500K

#### **INTEGRAL DRIVER**

Eliminates the need for external driver or ballast

#### **ROTATABLE BASE**

Allows you to direct light where it's most needed



#### **NOTABLE FEATURES:**

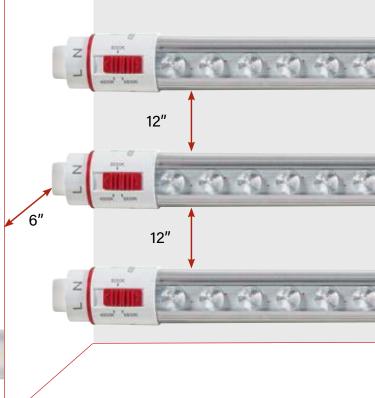
- Lengths from 18 to 120 inches— available in same lamp lengths as T12HO
- Large heat sink for optimal dissipation
- Wide light distribution



Also available in **CONTRACTOR PRIME** 



Economical solution suited for dark faced signage



**New Build** 

For new cabinets less than 36"

to ensure smooth, even light

distribution.

deep, space tubes 12" apart and 6" from the face of the cabinet

### **Internal Illuminated Cabinets**

# HID Replacement

Cabinets Larger than 36" Deep

For larger signs, go with our LED HID portfolio. These lamps come in a variety of form factors, sizes, and wattages, and are ideal for both new construction and retrofitting from energy-intensive metal halide lamps.


**HID Equivalents** 

Corn Cobs

Notable benefits of our lamps include:

- DirectDrive: Bypass the ballast
- SmartCool: Thermal technology for optimal heat dissipation
- Fail safe: Lamp will not turn on if connected to ballast by accident

METAL HALIDE EQUIVALENT	50W MH	70W MH	70- 100W MH	100W MH	150W MH	175W MH	200W MH	250W MH	320W MH	400W MH
OMNI-DIRECTIONAL	12W	18W	22W	27W	36W	45W	54W	63W	80W	100W
HORIZONTAL/ XPANDER				27W	27W	45W	45W	63W	80W	110W
MULTI-DIRECTIONAL								70W		100W



Produces two separate


beam angles that can be directed where needed

**XPANDER** 

selectable

High-power lamps with angled sides to project

forward light. Power & Color



### **Internal Illuminated Cabinets**

# **Power** Supplies

### **Drivers and Ballasts**

Our Pocket Driver is the smallest constant voltage LED driver available to power signage - just 1/4 the size of a conventional LED driver.


#### **MINIMIZES SHADOWING**

- Ideal for signage applications
- High power, small size: 60 or 100 watts
- Multivolt input: 120V/227Vw



SIZE

5.94" W



#### **LED DRIVER CONSTANT VOLTAGE**

Short circuit and overcurrent protection: Protects against fire and shock hazards

Internal over temperature protection: Ensures driver stays within convection power rating

60W | 120 -277Vac Input | 12V Output




### **SMART WIRE ELECTRONIC BALLAST**

Seamless compatibility and installation: Wires exactly the same as traditional magnetic sign ballasts



### **PARALLEL WIRE ELECTRONIC BALLAST**

Consistent operation: Ensures the sign remains lit even when a single lamp fails



# Pre-Built Kiosk Double-sided

Sign Champ, Keystone's portable LED sign cabinet, is the ideal solution for a variety of permanent or temporary indoor signage needs, including trade shows, retail, hospitality, and

entertainment venues.

10

# Sign Champ



#### **EASY SETUP**

All lighting components pre-installed

#### **PRE-WIRED**

Just slide in your graphic and plug in

### DUAL DISPLAY OPTIONS

Standing or hanging


### INCLUDED ACCESSORIES

Caster wheels and hanging cables for your choice of placement

# SIGN CHAMP LED SIGN CABINET



11



# REVENUE WITH REPLACEABLE GRAPHICS

Easily swap out acrylic panels to support seasonal displays or update promotions. Allows for installation of 1/8"-thick graphic panel on either side of display (graphics not included)



Return to Table of Contents

### **Exterior Illuminated Signage**



Keystone has fixture solutions for noninternally illuminated building signage, including bullet floodlights, high-power floodlights, and wall packs. All feature rugged construction, energy-saving LED, and provide clear, readable illumination for a variety of applications and conditions.


The the telephone the line line lines

NEMA 5H X 5V

COBUILDING

**Return to Table of Contents** 

in the limit of the lime, lime



NEMA 7H X 6V

CORPORATE



#### **EVERYTHING YOU NEED** IS IN THE BOX

Fixture, photocell, mounting options, and output adjustability all in one box.



### **General Purpose Floodlights**



### **FLOODLIGHTS**

Pre-installed mount, with additional mount included





# Parking Lots

### AREA LIGHTING MADE EASY

Keystone XFit Area Lights with OpticSwap feature tool-free optic lens switchability – field-install new optic lenses in seconds while keeping an IP65 rating.

For retrofit or new construction projects, Keystone outdoor LED fixtures offer opportunities to introduce or upgrade exterior lighting in environments such as shopping centers, office parks, and parking lots.





TYPE IV

If a full fixture upgrade isn't in the budget, upgrade with Keystone LED lamps. They save energy and provide a long-lasting, efficient solution.

METAL HALIDE XPANDER EQUIVALENT

80W 320W MH
110W 400W MH

### STOCKING SPECIAL •— IT'S 27 FIXTURES IN ONE

opticeswap

**TYPE** 

Everything you need in one box: fixture, three optics – Type III, IV, and V — pre-installed mount, dusk-to-dawn photocell, and shorting cap



# **Building Illumination**

Whether using traditional wall pack design, upgrading for more coverage with Full Cutoff models, or looking for targeted lighting with Adjustable versions, we have all the

solutions you need.

**ADJUSTABLE** 

16

A rugged light with an adjustable

axis that directs illumination

## Wall Packs

#### **SMALL LOW PROFILE**

Flexible mounting virtually anywhere with a compact design





Provides wide light distribution with advanced optical lens technology, allowing you to light the same area with fewer fixtures.

Models available with FormFit, an innovative design feature that transforms their aesthetics with shell accessories that fit over the existing fixture.





Form FIT



OMNI-

If a full fixture upgrade isn't in the budget, upgrade with Keystone LED HID replacement lamps. They save energy and provide a long-lasting, efficient, and versatile solution.

**ROTATABLE BASE** 

**METAL HALIDE** 

DIRECTIONAL	HORIZONTAL	EQUIVALENT
12W		50W MH
18W		70W MH
22W		70-100W MH
27W	27W	100W MH
36W	27W	150W MH
45W	45W	175W MH
54W	45W	200W MH
63W	63W	250W MH
80W	80W	320W MH
100W	110W	400W MH
		908





TRADITIONAL-SLIM

modern design.

footprint.

**TRADITIONAL** 

The same robust lighting and footprint

of traditional wall packs in a sleek,

Match appearance of legacy HID

fixtures while covering the same



# Covered **Exteriors**

XFit Canopies are slim fixtures that offer dependability, versatility, and convenience for covered outdoor applications.

# Canopy

**Return to Table of Contents** 







### Retrofit

OMNI-

If a full fixture upgrade isn't in the budget, upgrade with Keystone LED HID replacement lamps. They save energy and provide a long-lasting, efficient, and versatile solution.

**METAL HALIDE** 

DIRECTIONAL	HORIZONTAL	EQUIVALENT		
12W		50W MH		
18W		70W MH		
22W		70-100W MH		
27W	27W	100W MH		
36W	27W	150W MH		
45W	45W	175W MH		
54W	45W	200W MH		
63W	63W	250W MH		
80W	80W	320W MH		
100W	110W	400W MH		




# **Covered Exteriors**

### **For Damp Locations**

Our LED strip fixtures provide suitable lighting without the maintenance issues associated with fluorescent strip fixtures.

# Microstrip







### **For Wet Locations**

Featuring stainless steel lens clips and an impact-resistant polycarbonate lens, our vapor tight LED fixtures are built to withstand rugged applications, with an IP66 ingress protection rating and an IK10 impact resistance rating.

20

Vapor Tight







# RGBW Wall Washing

The Mistik DMX Linear Wall Washer offers easy-to-use, flexible, and vibrant RGBW light to everyone. The simplicity of our SmartLoop wireless lighting system makes adding beautiful wall-washing light to building exteriors simple and intuitive.

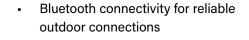


#### **EASY INSTALLATION**

- Plug-and-play operation between fixtures and between fixtures and controller
- Adjustable, rotatable hinges for easy positioning
- Link up to 40 fixtures in a daisychain connection



## SIMPLE PROGRAMMING



• Simple app for color selection

Easy scheduling to create beautiful scenes











# Next Level Walkways

Keystone bollards offer a versatile look that's perfect for your outdoor environment. They feature a variety of functional and decorative styles, and can be easily installed by placing a new fixture head over the base. It's a bollard that brings Light Made Easy® to path and walkway illumination on campuses, in office parks, and around high-end buildings.

# Bollards



COLOR

#### **MULTIPLE HEAD STYLES**



Cone Reflector
Dome Top



Cone Reflector Flat Top



Louvered Reflector Dome Top



Louvered Reflector Flat Top



Decorative



Power & Color Select Switches



Dusk-to-dawn photocell switch





# Accent Lighting





11111

Sentinel, Keystone's wall mount cylinder fixture, provides beautiful and efficient architectural illumination for environments such as plazas, parks, and building exteriors.

SENTINEL





- **3 INCLUDED REFLECTORS**
- **3 DIRECTIONAL OPTIONS**
- **3 POWER OUTPUTS**

4"

**3 COLOR TEMP OPTIONS** 



To swap optics, unscrew cap, take out the preinstalled 40° reflector, and install one of the other two included reflectors. Screw the cap back on, and you're done.



Beam Angle (Installed)



Beam Angle (Included)



An innovative design feature that transforms the aesthetics of Keystone fixtures with shell accessories that fit on or over the existing fixture.

Beam Angle

(Included)







Directional lighting and Power Select switches




#### Keystone knows the value of strong lighting design solutions.

That's why we provide answers to your lighting questions, from the number of fixtures you need to the types of lamps that best suit your applications–all within budget.

With industry-leading lighting layout design software, we'll create accurate and dependable application renderings. Simply provide Keystone with a few key project details and we'll get to work.

Trust Keystone to bring your project to life. That's Light Made Easy®

Visit: keystonetech.com/lighting-layout





### LAMPS | FIXTURES | POWER SUPPLIES | CONTROLS