

LED CANOPY LIGHT FIXTURE

DESCRIPTION

General Purpose LED Canopy Light | Power Select 40/30/20W | Color Select 3000/4000/5000K | 120–277V Input | Bronze Housing

APPLICATION

Ceiling mounted outdoor illumination needs, such as parking garages, covered walkways, entrance areas, etc.













PRODUCT FEATURES

- Keystone Power Select technology (40/30/20W)
- Keystone Color Select technology (3000/4000/5000K)
- Familiar, low profile design ideal for a wide range of new and replacement installations
- Heavy-duty die-cast aluminum housing with a modern aesthetic and (3) 1/2" NPT threaded conduit hubs
- Suitable for standard junction box mounting or 3/4" NPT pendant mounting
- Built-in dusk-to-dawn photocell behind translucent 3/4" threaded plug with anti-yellowing agent
- Impact-resistant, polycarbonate diffuser with 160° parking garage distribution. Perfect for low mounting applications

- Optional 110° canopy distribution diffuser available.
 Perfect for high mounting applications
- Compatible with KTS-MW3-12V-PKO, quick install bi-level occupancy sensor accessory available
- Compatible with KTSL-FC4-12V-PKO, SmartLoop Bluetooth wireless controller accessory available
- Powered by Keystone LED 0–10V dimming driver
- Ambient operating temperature: -40°C/-40°F to 50°C/122°F
- UL certified for wet locations, IP65 rated
- Power Factor: > 0.95
- THD: < 20%
- L70 @ >100,000 hrs @ 25°C/77°F ambient fixture temperature
- Meets FCC Part 15, Part B, Class A standards for conducted and radiated emissions

PERFORMANCE SPECIFICATIONS


Catalog Number	Selectable Wattage	Selectable CCT	Lumens	Efficacy	Input Voltage	Dimming	CRI	Distribution Pattern	Photocell Included	Nominal Size	Housing Color	Legacy Equivalent
KT-CLED40PS-S1-8CSB-VDIM	40W	3000K	5000	125 lm/W	120-277V	0-10V	>80	160°	Yes	8" square	Bronze	175W MH
		4000K	5600	140 lm/W								
		5000K	5200	130 lm/W								
	30W	3000K	3750	125 lm/W								
		4000K	4200	140 lm/W								
		5000K	3900	130 lm/W								
	20W	3000K	2500	125 lm/W								
		4000K	2800	140 lm/W								
		5000K	2600	130 lm/W								

Note: Preset to highest lumen output (40W/5000K)

Note: Color uniformity: CCT (Correlated Color Temperature) range as per guidelines outlined in ANSI C78.377-2017

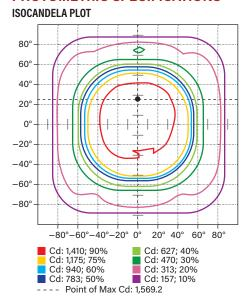




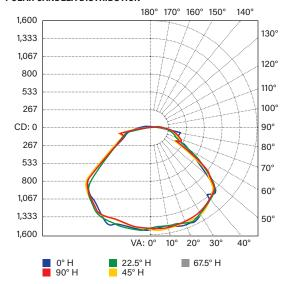


LED CANOPY LIGHT FIXTURE

PHOTOMETRIC SPECIFICATIONS



POLAR CANDELA DISTRIBUTION



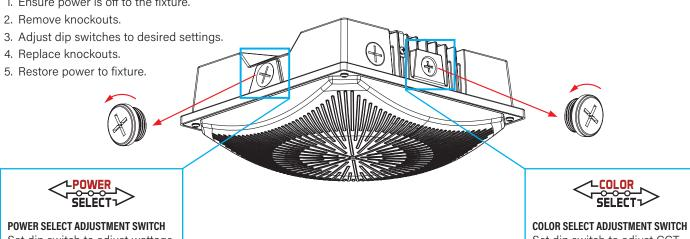
ZONAL LUMEN SUMMARY

Zone	Lumens	% Luminaire			
0-30	1,238.1	23.2%			
0-40	2,137.9	40.1%			
0-60	3,992.1	74.9%			
60-90	1,137.1	21.3%			
70-100	702.5	13.2%			
90-120	153.9	2.9%			
0-90	5,129.2	96.2%			
90-180	200.4	3.8%			
0-180	5,329.6	100%			

POWER SELECT (WATTAGE) AND COLOR SELECT (CCT) ADJUSTMENT

This fixture is equipped with field-adjustable Keystone Power Select and Color Select technology.

1. Ensure power is off to the fixture.



Set dip switch to adjust wattage between 20W, 30W, and 40W. Fixture comes preset at 40W.



PHOTOCELL ON/OFF SWITCH Set dip switch to turn on or turn

off built-in photocell.



Set dip switch to adjust CCT between 3000K, 4000K, and 5000K.

Fixture comes preset at 5000K.



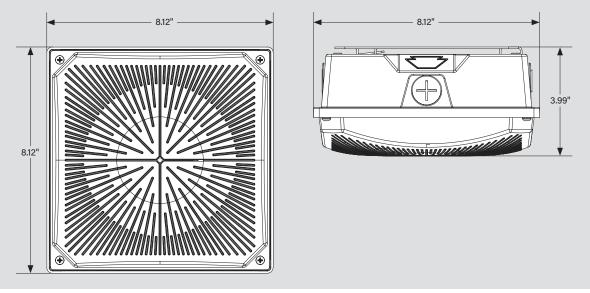


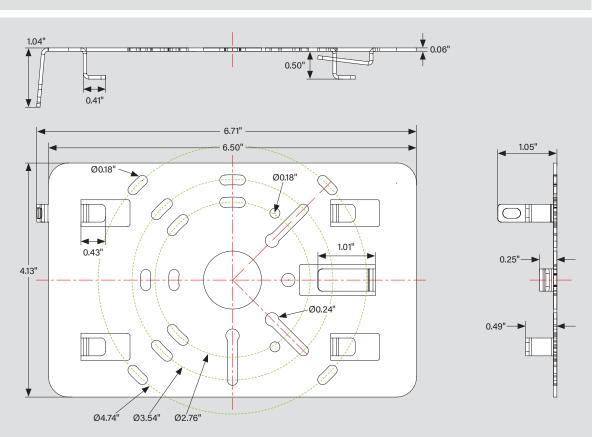




KT-CLED40PS-S1-8CSB-VDIM LED CANOPY LIGHT FIXTURE


DIMENSIONS





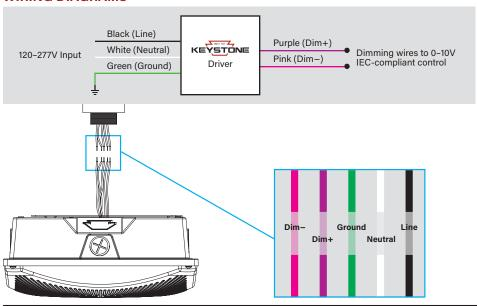






LED CANOPY LIGHT FIXTURE

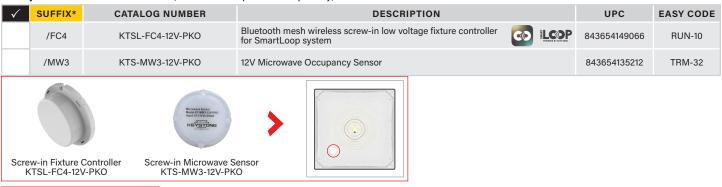
WIRING DIAGRAMS



ACCESSORIES

SENSORS / CONTROLLERS

Factory-Installable OR Field-Installable (field-installable purchased separately)




LENSES

Factory-Installable OR Field-Installable (field-installable purchased separately)









MOUNTS AND BRACKETS

Field-Installable / Field-Use ONLY (purchased separately)

CATALOG NUMBER	DESCRIPTION	UPC	EASY CODE
KT-CLED-BP-15	15" mounting back plate Bronze Used on all canopy fixtures	843654152028	FHA-85
KT-CLED-SM-1-KIT	Surface mount / pendant mount kit \mid Bronze \mid Used on series 1 canopy fixtures \mid Attaches to pre-installed mounting plate	843654160368	HRA-27











^{*} For factory installation of accessory, add suffix to fixture part number (see ordering examples and instructions on last page of spec sheet).

FIXTURE ORDERING INFORMATION

	ORDER CODE	UPC	Easy Code	DLC PRODUCT ID		
	KT-CLED40PS-S1-8CSB-VDIM	843654151960	YFZ-10	S-2I7S3O		
K	KT-CLED40PS-S1-8CSB-VDIM /L110	843654163123	AZK-33	S-7BTLCP		
			AZN-33	S-ORPVJD		

FIXTURE CATALOG NUMBER BREAKDOWN

KT-CLED40PS-S1-8CSB-VDIM

- 1 Keystone Technologies
- 2 Canopy Light Fixture
- 3 LED Technology
- 4 Max Wattage
- 5 Power Select 40/30/20W
- 6 Small Size

- 7 Series 1
- 8 80 CRI
- 9 Color Select Technology
- 10 Color Select 3000/4000/5000K
- 11 0-10V Dimming

ORDERING EXAMPLES

FIXTURE WITH MULTIPLE FACTORY-INSTALLED ACCESSORIES*

KT-CLED40PS-S1-8CSB-VDIM/FC4/L110

FIXTURE WITH SINGLE FACTORY-INSTALLED ACCESSORY

KT-CLED40PS-S1-8CSB-VDIM/FC4

FIXTURE WITH NO FACTORY-INSTALLED ACCESSORIES

KT-CLED40PS-S1-8CSB-VDIM

* When ordering more then one factory-installed accessory, use multiple suffixes as shown in the ordering examples above.

Note: All accessories can also be ordered separately for field installation using just their regular Catalog Number, UPC, or Easy Code.

CATALOG NUMBER KT-CLED40PS-S1-8CSB-VDIM SENSORS / CONTROLLERS ✓ SUFFIX CATALOG NUMBER ✓ /FC4 KTSL-FC4-12V-PKO

